
The Ultimate Guide to Nailing Your Audition: A Comprehensive Resource for Male Actors

For every actor, the audition process can be both exhilarating and nerve-wracking. Whether you're a seasoned pro or just starting out, understanding the ins and outs of auditioning can significantly improve your chances of success. This comprehensive guide specifically tailored for male actors provides invaluable strategies, tips, and expert advice to help you prepare, perform, and land the role you desire.

Preparing for the Audition

1. Choose Material Wisely

Selecting the right monologues and scenes for your audition is crucial. Consider your strengths and weaknesses as an actor and choose material that showcases your range and versatility. If possible, opt for pieces that align with the specific requirements of the role you're auditioning for.



Contemporary Monologues for Teenagers: Male (The Good Audition Guides) by Alan Ayckbourn

★★★★★ 4.5 out of 5
Language : English
File size : 519 KB
Text-to-Speech : Enabled
Enhanced typesetting: Enabled
Word Wise : Enabled
Print length : 160 pages
Screen Reader : Supported



2. Practice Relentlessly

Rehearsing is the key to a successful performance. Practice your monologues and scenes until they become second nature. Work on your diction, projection, and stage presence. Additionally, familiarize yourself with the casting director and their preferences, if available.

3. Dress Professionally

First impressions matter, so it's essential to dress appropriately for your audition. Choose attire that is clean, well-fitting, and reflects the style of the character you're portraying. Avoid wearing excessive jewelry or fragrances.

4. Arrive Punctually

Punctuality shows respect for the casting director's time and professionalism. Plan your route and arrive at the audition venue a few minutes early to give yourself time to settle in and gather your thoughts.

Performing at the Audition

1. Start Strong

The first few moments of your audition are critical. Captivate the casting director with a confident entrance and a well-executed cold reading. Make sure you introduce yourself clearly and don't be afraid to let your personality shine through.

2. Stay Focused

Audition rooms can be distracting, but it's imperative to remain focused on your performance. Avoid fidgeting, breaking character, or interrupting the casting director. Maintain eye contact and engage fully with your material.

3. Be Present

Authenticity is key. Allow yourself to immerse in the moment and truly connect with the emotions of your character. Avoid a robotic or rehearsed delivery. Instead, strive for a natural and believable performance.

4. Listen to Direction

Casting directors often provide feedback during your audition. Be receptive to their notes and adjust your performance accordingly. Show that you're willing to learn and collaborate on the spot.

Following Up After the Audition

1. Send a Thank-You Note

Expressing gratitude to the casting director is always a good practice. Send a brief thank-you note within 24 hours of the audition, reiterating your interest in the role and acknowledging any feedback received.

2. Follow Up Politely

If you don't hear back immediately, don't panic. It's acceptable to follow up with the casting director a few days later to inquire about the status of your audition but avoid being overly persistent.


3. Stay Positive

Auditioning can be a challenging process, and rejection is a common occurrence. Don't let setbacks discourage you. Use each audition as a learning experience and continue honing your skills.

Expert Advice for Male Actors

- * "Always come prepared and know your material inside and out. It gives you confidence and shows that you respect the casting process." Tom Hanks, Academy Award-winning actor
- * "Be authentic and let your personality shine through. Casting directors want to see who you truly are off-stage." Christopher Nolan, renowned film director
- * "Don't be afraid to take risks in your audition. Experiment with different interpretations of the lines to demonstrate your creative range." Viola Davis, Emmy Award-winning actress
- * "Preparation is key, but don't over-rehearse. Allow some room for spontaneity and improvisation to keep your performance fresh." Brad Pitt, Golden Globe Award-winning actor
- * "Remember that auditions are about much more than just landing the role. They're an opportunity to showcase your talent, grow as an actor, and connect with casting professionals." Meryl Streep, Academy Awardwinning actress

Auditioning is an integral part of an actor's journey. By following the strategies and advice outlined in this comprehensive guide, male actors can significantly improve their chances of success. Remember to prepare diligently, perform with confidence, follow up professionally, and embrace the learning opportunities that each audition presents. With hard work and perseverance, you can unlock your potential and achieve your acting dreams.



Contemporary Monologues for Teenagers: Male (The Good Audition Guides) by Alan Ayckbourn

↑ ↑ ↑ ↑ 4.5 out of 5

Language : English

File size : 519 KB

Text-to-Speech : Enabled

Enhanced typesetting: Enabled


Word Wise : Enabled

Print length : 160 pages

Screen Reader



: Supported



Tough Cookies Don't Crumble: The Unbreakable Spirit of Those Who Overcome Adversity

Life is full of challenges. We all face them, in one form or another. But for some people, the challenges are so great that they seem insurmountable. They may come in...



The California-Born Diners, Burger Joints, and Fast Food Restaurants That Changed the World

California is known for many things, but its fast food scene is one of its most iconic. From In-N-Out to McDonald's, some of the most well-known fast food...