
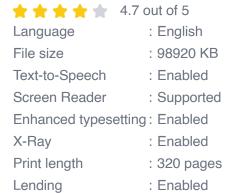
The Ultimate Guide to Gardening Techniques for Beginners and Experts Alike



A Way to Garden: A Hands-On Primer for Every Season

by Margaret Roach





Gardening is a rewarding and fulfilling hobby that can bring joy and beauty to your life. Whether you're a beginner or an experienced gardener, there's always something new to learn. In this comprehensive guide, we'll cover everything you need to know about gardening techniques, from soil preparation to pest control. So get ready to dig in and start growing your own food, flowers, and herbs!

Soil Preparation

The first step to a successful garden is preparing your soil. Soil should be loose, well-drained, and rich in organic matter. You can improve your soil by adding compost, manure, or other organic materials. Till the soil to a depth of at least 12 inches and break up any large clumps. Once the soil is prepared, you're ready to start planting!

Planting

When planting seeds, be sure to follow the instructions on the seed packet. Most seeds should be planted at a depth of 1/4 to 1/2 inch. Water the seeds well after planting. You can also start plants from seedlings. Seedlings are young plants that have been started indoors. When transplanting seedlings, be sure to dig a hole that is twice the width of the root ball and just as deep. Gently remove the seedling from its container and place it in the hole. Backfill the hole with soil and water well.

Watering

Watering is essential for plant growth. The amount of water you need to give your plants will vary depending on the type of plant, the weather, and the soil conditions. A good rule of thumb is to water your plants deeply and infrequently. This will encourage the roots to grow deep into the soil. Avoid overwatering, as this can lead to root rot.

Fertilizing

Fertilizing your plants will help them grow strong and healthy. There are many different types of fertilizers available, so be sure to choose one that is appropriate for the type of plants you are growing. Fertilize your plants according to the instructions on the fertilizer package. Avoid overfertilizing, as this can damage your plants.

Pest Control


Pests can be a problem for any gardener. There are a number of different ways to control pests, including organic and chemical methods. If you choose to use chemical pesticides, be sure to follow the instructions on the

pesticide package carefully. You can also try using organic methods of pest control, such as companion planting, row covers, and beneficial insects.

Harvesting

When your plants are mature, it's time to harvest them! The best way to harvest your plants will vary depending on the type of plant. For example, you can harvest tomatoes by gently twisting them off the vine. Be sure to harvest your plants at the right time. If you harvest them too early, they will not be ripe. If you harvest them too late, they may be overripe.

Gardening is a rewarding and fulfilling experience. By following these gardening techniques, you can create a beautiful and productive garden. So get started today and enjoy the fruits of your labor!



A Way to Garden: A Hands-On Primer for Every Season

by Margaret Roach

★ ★ ★ ★ ★ 4.7 out of 5 Language : English : 98920 KB File size Text-to-Speech : Enabled Screen Reader : Supported Enhanced typesetting: Enabled X-Ray : Enabled Print length : 320 pages : Enabled Lending





Tough Cookies Don't Crumble: The Unbreakable Spirit of Those Who Overcome Adversity

Life is full of challenges. We all face them, in one form or another. But for some people, the challenges are so great that they seem insurmountable. They may come in...



The California-Born Diners, Burger Joints, and Fast Food Restaurants That Changed the World

California is known for many things, but its fast food scene is one of its most iconic. From In-N-Out to McDonald's, some of the most well-known fast food...