
# Compose, Choreograph, and Capture Your Masterpiece: A Comprehensive Guide to the Creative Process

Stepping into the realm of art creation can be an exhilarating and daunting journey, especially for those seeking to express themselves through the harmonious intersection of composition, choreography, and capture. This comprehensive guide aims to illuminate each aspect of this creative process, empowering you to cultivate your artistic vision and share your masterpiece with the world.

#### **Compose: Laying the Foundation**

Composition, the backbone of any artistic endeavor, sets the stage for your choreographic and capturing journey. It involves meticulously selecting and arranging the elements within your frame, creating the foundation for your artistic expression. Consider the following key elements:



### The Creative Formula: Compose, Choreograph, and Capture Your Masterpiece by Holly Shaw

★ ★ ★ ★ ★ 4.9 out of 5 Language : English File size : 775 KB Text-to-Speech : Enabled Screen Reader : Supported Enhanced typesetting: Enabled Word Wise : Enabled Print length : 154 pages : Enabled Lending



#### **Visual Weight and Balance**

Distribute the elements within your composition to create a sense of visual equilibrium and harmony. Consider the size, shape, and placement of each object to achieve a balanced composition that draws the eye to the focal point.

#### **Focal Point and Framing**

Identify a central element or subject that anchors the composition and draws the viewer's attention. Utilize framing techniques such as cropping or leading lines to highlight the focal point and guide the viewer's gaze.

#### **Color and Texture**

Harness the power of color and texture to evoke emotions and create depth. Explore complementary and contrasting colors to create visual interest, while incorporating textures to add tactile qualities and enhance the overall impact.

#### **Rule of Thirds**

Consider dividing the composition into a grid using the rule of thirds.

Arrange the main elements of your composition along the intersecting lines or at the points where they meet, creating a visually pleasing arrangement.

#### **Choreograph: The Dance of Movement**

Choreography transforms static composition into dynamic expression, bringing your masterpiece to life. As you choreograph, consider the following elements:

#### **Movement and Flow**

Consider the movement of the subject or elements within the composition. Plan the flow of motion to create a sense of rhythm, anticipation, and release. Utilize transitions to connect different segments of the choreography smoothly.

#### **Contrast and Variation**

Introduce contrast and variation in movement to create visual interest and avoid monotony. Experiment with different tempos, directions, and gestures to create a dynamic and engaging performance.

#### **Emotion and Narrative**

Imbue your choreography with emotion and purpose by infusing it with a narrative or theme. Conceive movements that convey emotions, tell a story, or provoke thought in the viewer.

#### **Camera Placement and Movement**

The placement and movement of the camera play a crucial role in capturing the choreography effectively. Experiment with different angles and perspectives to enhance the visual impact and convey the desired emotion.

#### **Capture: Preserving the Moment**

The capture phase immortalizes the composition and choreography, transforming your vision into a tangible masterpiece. Consider the following techniques:

#### **Camera Settings**

Master the camera's settings, such as aperture, shutter speed, and ISO, to optimize the capture quality. Adjust these settings to achieve the desired

depth of field, motion blur, and overall exposure.

#### **Composition and Framing**

Revisit the composition principles during the capture phase, ensuring the frame is balanced, the focal point is prominent, and the elements are arranged harmoniously.

#### **Light and Lighting**


Utilize natural or artificial light to enhance the mood, create shadows and highlights, and emphasize the textures and details within the composition. Experiment with different lighting techniques to achieve the desired visual effect.

#### **Perspective and Angle**

Consider the perspective and angle from which you capture the scene. Experiment with different vantage points to convey a unique perspective and evoke specific emotions in the viewer.

Compose, choreograph, and capture are the interwoven threads that tapestry the creative journey. By cultivating these elements, you can transform your artistic vision into a masterpiece that resonates with audiences. Remember, experimentation and practice are key to honing your skills and unlocking the full potential of your creativity. Embrace the process, explore different approaches, and let your imagination soar. As you refine your techniques, you will discover the joy of expressing yourself through the harmonious blend of composition, choreography, and capture.


The Creative Formula: Compose, Choreograph, and Capture Your Masterpiece by Holly Shaw



★ ★ ★ ★ ★ 4.9 out of 5

Language : English
File size : 775 KB
Text-to-Speech : Enabled
Screen Reader : Supported
Enhanced typesetting : Enabled
Word Wise : Enabled
Print length : 154 pages
Lending : Enabled





## Tough Cookies Don't Crumble: The Unbreakable Spirit of Those Who Overcome Adversity

Life is full of challenges. We all face them, in one form or another. But for some people, the challenges are so great that they seem insurmountable. They may come in...



## The California-Born Diners, Burger Joints, and Fast Food Restaurants That Changed the World

California is known for many things, but its fast food scene is one of its most iconic. From In-N-Out to McDonald's, some of the most well-known fast food...