

# An Editor's Advice for On-Camera Actors: How to Give a Great Performance



How To Avoid The Cutting Room Floor: An editor's advice for on-camera actors by Jordan Goldman ACE

★ ★ ★ ★ ★ 4.8 out of 5 : English Language File size : 8104 KB Text-to-Speech : Enabled Screen Reader : Supported Enhanced typesetting: Enabled Word Wise : Enabled Print length : 146 pages Lending : Enabled





As an editor, I've had the opportunity to work with a wide range of actors, from beginners to seasoned professionals. And while every actor has their own unique strengths and weaknesses, I've noticed that there are certain things that all great on-camera actors do well.

Here are a few tips from an editor's perspective on how to give a great oncamera performance:

#### 1. Know your character inside and out.

The more you know about your character, the easier it will be to bring them to life on screen. What are their motivations? What are their fears? What are their dreams? Take some time to develop a backstory for your character. What was their childhood like? What are their relationships with other characters in the story?

The more you know about your character, the more believable and authentic your performance will be.

#### 2. Be present in the moment.

One of the biggest mistakes that actors make is thinking too much about their performance. They start to worry about how they look, how they sound, and whether or not they're hitting their marks.

Instead of focusing on all of the technical aspects of your performance, try to simply be present in the moment. Respond to what your fellow actors are saying and ng, and let your emotions flow naturally.

The more present you are, the more believable and engaging your performance will be.

#### 3. Use your body and voice to tell the story.

Your body and voice are powerful tools that can be used to tell the story. Use your body to convey your character's emotions and intentions, and use your voice to deliver your dialogue with clarity and impact.

Don't be afraid to move around and use your body to express yourself. The camera loves movement, and it can help to keep your performance from feeling static.

And don't forget about your voice. Use your voice to convey your character's emotions and intentions. Speak clearly and with conviction, and make sure that your voice is loud enough to be heard over the other actors.

#### 4. Be willing to take risks.

The best on-camera actors are willing to take risks. They're not afraid to try new things and experiment with different ways of playing their characters.

If you're not sure how to play a particular scene, don't be afraid to ask your director for guidance. And don't be afraid to experiment with different ways of delivering your dialogue or moving your body.

The more risks you take, the more likely you are to create a truly memorable performance.


#### 5. Have fun!

Acting should be fun! If you're not enjoying yourself, it will show in your performance.

So relax, have fun, and let your creativity flow. The more you enjoy yourself, the better your performance will be.

Following these tips will help you to give a great on-camera performance. But remember, the most important thing is to be yourself. Don't try to be someone you're not. The camera can see right through that.

So be confident, be authentic, and be willing to take risks. And most importantly, have fun!




### How To Avoid The Cutting Room Floor: An editor's advice for on-camera actors by Jordan Goldman ACE

★ ★ ★ ★ ★ 4.8 out of 5Language: EnglishFile size: 8104 KBText-to-Speech: EnabledScreen Reader: SupportedEnhanced typesetting: Enabled

Word Wise : Enabled
Print length : 146 pages
Lending : Enabled





# Tough Cookies Don't Crumble: The Unbreakable Spirit of Those Who Overcome Adversity

Life is full of challenges. We all face them, in one form or another. But for some people, the challenges are so great that they seem insurmountable. They may come in...



## The California-Born Diners, Burger Joints, and Fast Food Restaurants That Changed the World

California is known for many things, but its fast food scene is one of its most iconic. From In-N-Out to McDonald's, some of the most well-known fast food...